

Make Your Own Candle Lighting File Folder Activity


322	Print one copy of the candle lighting pictures onto paper, and a second copy onto cardstock.
	Laminate the cardstock copy of the pictures.
	Cut out the paper copies of the candle lighting pictures.
Cho Srict.	Glue the paper candle lighting pictures of the puzzle onto a file folder.
	Laminate the entire file folder, if desired.
	Cut out the cardstock copies of the candle lighting pictures.
	Apply velcro to the file folder and the backs of the cardstock candle lighting pictures.
	Tape a sandwich bag on the outside of the file folder to store the pieces

















www.jgateways.org

Created by Rebecca Redner











www.jgateways.org

Created by Rebecca Redner